



FUTURE ENDCAP DRIVE-THRU AVAILABLE

646 E Cloud Avenue, Andover, KS 67002



1 WEST ELEVATION 3/16" = 1'-0"

Joanna B. Shawver joanna@shawvergroup.com **816.213.9578**

PROPERTY HIGHLIGHTS

FUTURE ENDCAP DRIVE-THRU AVAILABLE

646 E Cloud Avenue. Andover, KS 67002

LOCATION

646 E Cloud Avenue Andover, KS 67002

AVAILABLE

±2,200 SF Endcap zoned for a drive-thru

RATES

Available Upon Request

TRADE AREA





















PROPERTY HIGHLIGHTS

- New construction of a two-tenant building with one end cap space available and zoned for a drive-thru
- Excellent visibility along Highway US-54/US-400
- Adjacent tenant is a dental office
- Building available for occupancy Q4 2024



Joanna B. Shawver joanna@shawvergroup.com 816.213.9578

WIDE AERIAL

FUTURE ENDCAP DRIVE-THRU AVAILABLE

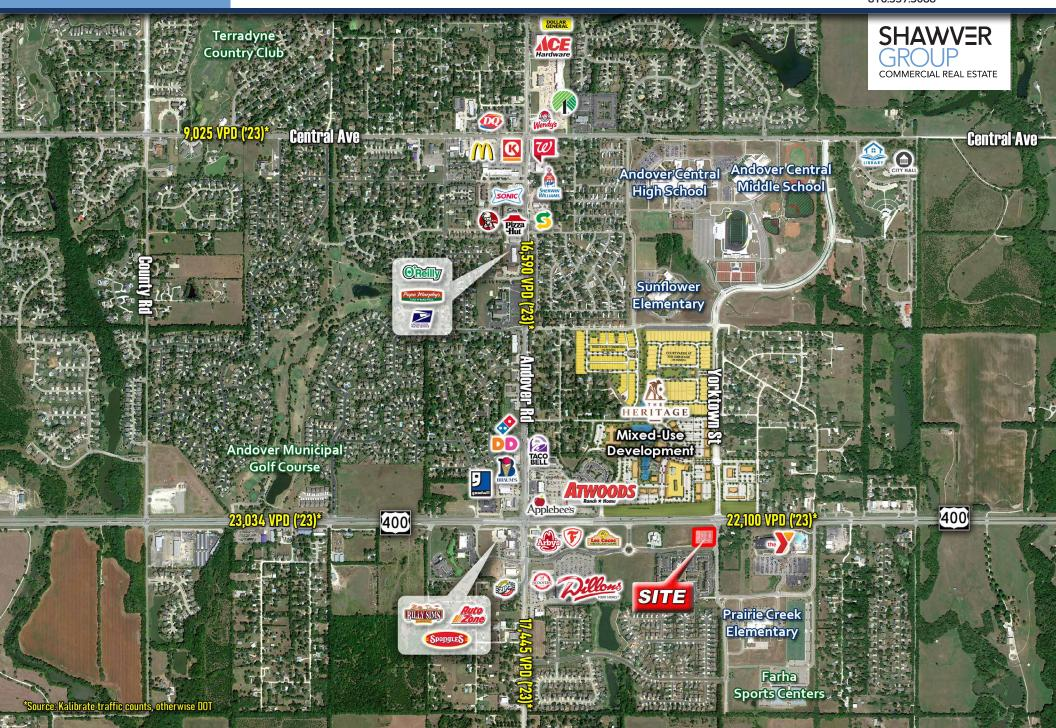
646 E Cloud Avenue, Andover, KS 67002

Joanna B. Shawver

joanna@shawvergroup.com 816.213.9578

Chance Barrow

chance@shawvergroup.com 816.337.5088

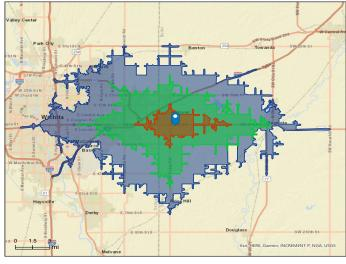


SITE AERIAL & DEMOS

FUTURE ENDCAP DRIVE-THRU AVAILABLE

646 E Cloud Avenue, Andover, KS 67002





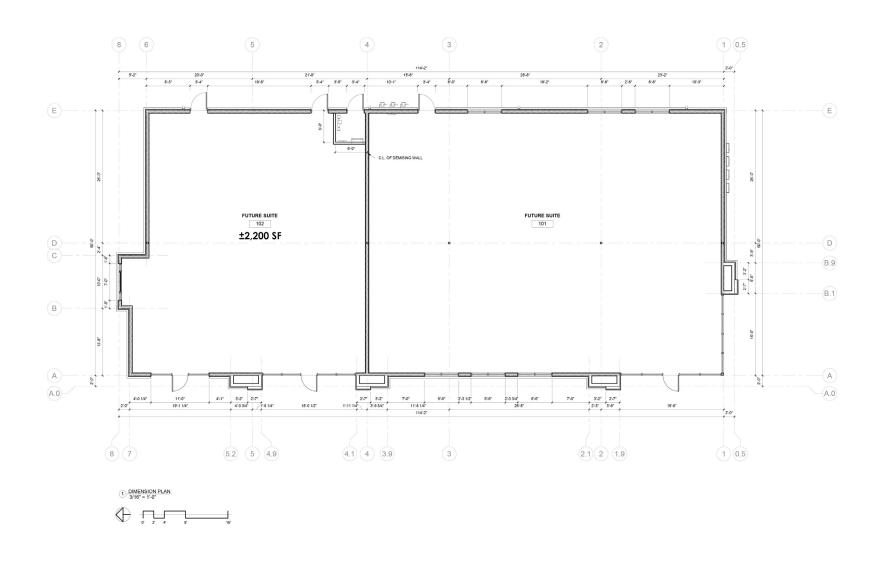
DEMOGRAPHICS			
	5-Minute Drive Time	10-Minute Drive Time	15-Minute Drive Time
Population	9,933	52,550	172,981
Households	3,516	19,235	69,831
AVG HH Income	\$114,014	\$119,964	\$92,293
Median Age	36.5	37.6	36.7



Joanna B. Shawver joanna@shawvergroup.com 816.213.9578

FUTURE ENDCAP DRIVE-THRU AVAILABLE

646 E Cloud Avenue, Andover, KS 67002

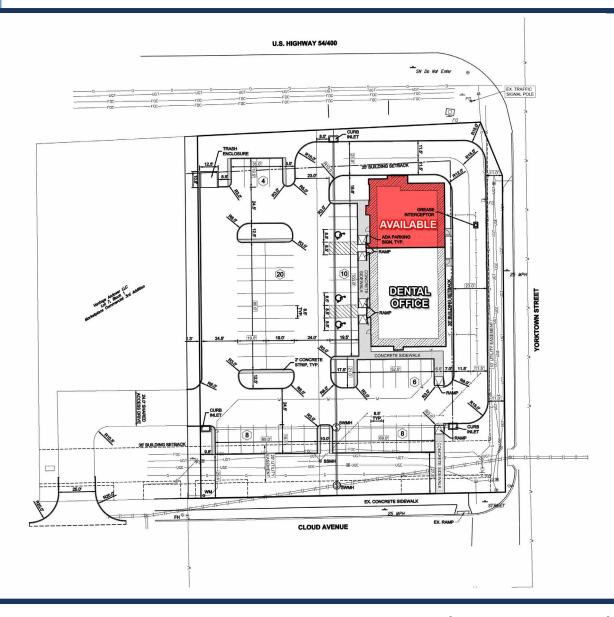




Joanna B. Shawver joanna@shawvergroup.com 816.213.9578

FUTURE ENDCAP DRIVE-THRU AVAILABLE

646 E Cloud Avenue, Andover, KS 67002





Joanna B. Shawver joanna@shawvergroup.com 816.213.9578

BUILDING ELEVATION

FUTURE ENDCAP DRIVE-THRU AVAILABLE

646 E Cloud Avenue, Andover, KS 67002





Joanna B. Shawver joanna@shawvergroup.com 816.213.9578